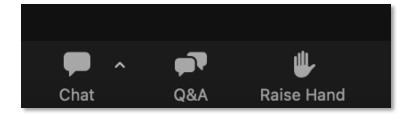


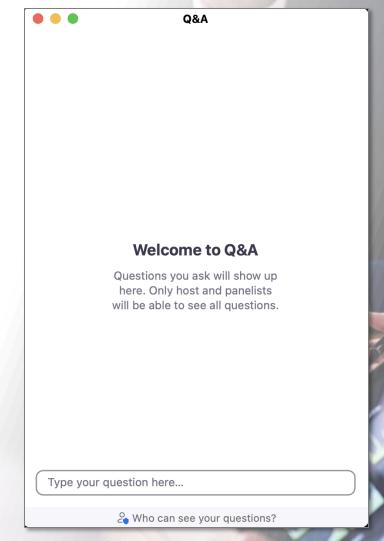
Al in Bl: Impacts to Power Bl, Cognos & Tableau

Questions?

Click Q&A at the bottom of your screen




Submit questions in this section





To obtain this presentation

Visit the Knowledge
Center on the
Senturus website
to download this
presentation and explore
other assets.



senturus.com/resources



Agenda

Introductions

Al: reality vs. fiction

Demo

Senturus overview and additional resources

Q&A





Introductions

Pat Powers

BI Consultant and Trainer Senturus, Inc.






Poll #1

How do you see Al impacting your work?

- In a positive way helping build reports
- In a negative way creating more work than help
- Not at all
- Not sure of where and how I could use it





Al overview





Al: the fiction

- No, the robot uprising is not happening
- Al is not eliminating your job
- Humans don't have six fingers or extra limbs (usually)
- This was supposed to be a giraffe?!?





Al: the reality

- Al is designed to help
- Using AI will lead to new data discovery and insights by helping highlight outliers, anomalies and 'interesting' data points
- The AI in each tool has different approaches and features for helping you find these insights
- Data will need to be prepped and cleaned





Different approaches

Tools focus on different aspects

- Analytics
- Self-service
- Creating reports
- Providing insight



Similar results



Provide insights



Allow for questions



Build reports



Improve self service



Make decisions faster and smarter!



Pros and cons

Pros

- Uncovers new insights
- Leads to more self service
- Provides results faster to the organization
- Is already built-in the tool and ready to be used

Cons

- Some tools require additional setup for the environment
- Data prep may need to be done first before using
- Not everyone will see the positives



Preparing to use Al



- Your model and source data cleanliness becomes paramount to success
- Not all data sources will be Al-ready
- Some tools require enhanced environments and licenses



Best practices



- Start with a small dataset
- For some tools limit to a small audience to manage costs
- Always look closely at the output before sharing
- Don't rely (yet) on this to solely drive your business
- Leverage the strength of your particular tool



Tips and tricks

Tip 1



Don't expect good results from bad data

Tip 2



It's not a replacement for what you do, it's an enhancement

Tip 3



Find how your tool best fits your needs and dig in deep



Al in action: demo





Microsoft Copilot













Tableau Desktop





In summary



Al in analytics tools are designed to help, not hinder.

Don't rely on AI to do your job, instead leverage it to help do your job faster and more efficiently.





Make sure your data is clean, prepped and ready to be used.

Leverage the power of AI in tools to learn more and become self sufficient.





Resources

Workshop




Microsoft Fabric In-Person Workshop

Sign up at:

Senturus.com/events/in-person-workshop-microsoft-fabric/



Microsoft Bl Guide



Comparison of Microsoft Analytics Tools

Download at:
Senturus.com/MSchart

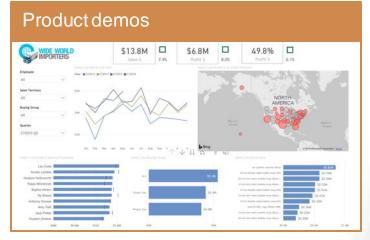
Additional resources















Upcoming events

Webinar: Obtaining Unit Economics Using Power Bl

Thursday, February 22, 11am PT (2pm ET), 60 minutes

Chat with Pat Q&A: Copilot, Power Bl's Al

Wednesday, March 20, 11am PT (2pm ET), 60 minutes

In-Person Workshop: Microsoft Fabric

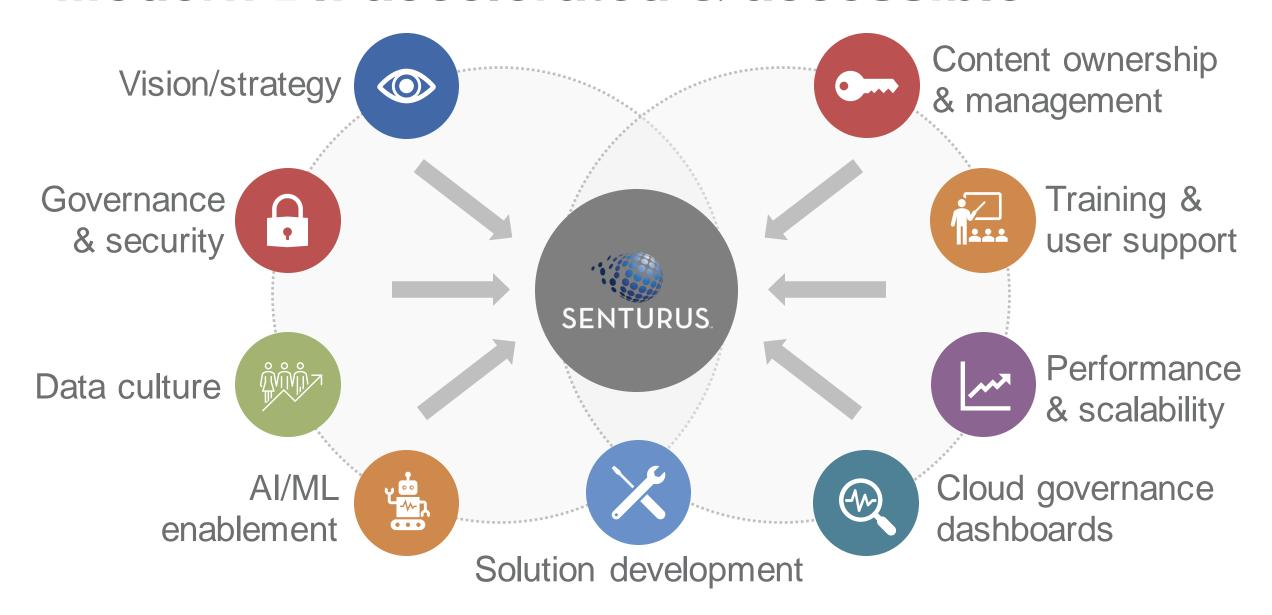
Date and location to be announced

Register at senturus.com/events





Modern BI: accelerated & accessible



A long, strong history of success

23 years

1400+ clients

3000+ projects































KELLY-MOORE

PAINTS





<u>Dole</u>















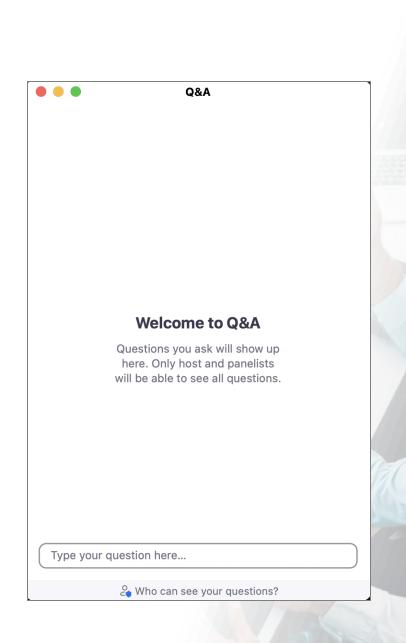


Q & A

If your question or issue is broader than what we can answer today, contact us at:

info@senturus.com

and we will set up a free consultation.





Thank You

